



MLS 6563246 Commercial

\$499,000

840 Industrial Park Drive SE Bemidji MN 56601

(Active)

Description:

6,000 square foot building on 2.09 acres in the Bemidji Industrial Park. Rear portion of lot is fenced and lighted. Power into building is 120/240 three phase. Four 14-foot doors, two at each end of building. Electrically heated by 4 wall mounted heaters and the two offices are heated and cooled by ductless mini splits. Two large floor drains. 18-foot side walls. Two offices, and bathroom with entry door from outside. Easy access to US Highway 2 and State Highway 71. Well maintained building and grounds.

Additional Details:

Taxes (unreported) Taxes with Assessments (unreported)

Driving Directions:



Listed By: Century 21 Dickinson

Affinity Real Estate Inc. participates in the Regional Multiple Listing Service of Minnesota, Inc Broker Reciprocity (sm) program, allowing us to display other broker's listings on our website. All properties are subject to prior sale, change or withdrawal.



Call Affinity Real Estate 218-237-3333


info@affinityrealestate.com









Affinity Real Estate - 600 Park Avenue South - Park Rapids MN 56470













website: www.AffinityRealEstate.com | email: info@affinityrealestate.com | office: 218-237-3333 | fax:218-237-3377



\$499,000 MLS 6563246 Commercial 840 Industrial Park Drive SE Bemidji MN 56601













 $website: www. Affinity Real Estate.com \mid email: info@affinity real estate.com \mid office: 218-237-3333 \mid fax: 218-237-3377 \mid fax: 218-237-377 \mid fax: 218-237-3$



\$499,000 MLS 6563246 Commercial 840 Industrial Park Drive SE Bemidji MN 56601











 $website: www. Affinity Real Estate.com \mid email: info@affinity realestate.com \mid office: 218-237-3333 \mid fax: 218-237-3377 \mid fax: 218-237-377 \mid$



\$499,000 MLS 6563246 Commercial 840 Industrial Park Drive SE Bemidji MN 56601